SAVE THESE INSTRUCTIONS

DEALER/INSTALLER: GIVE TO HOMEOWNER

MODEL #6000 ADJUSTABLE HEAVY DUTY INPOOL LADDER 42" TO 56"

ASSEMBLY AND INSTRUCTION MANUAL



The Anti-Entrapment Barrier is included in this ladder for the U.S. and Canada only, as required by ANSI/APSP requirements.

The Anti-Entrapment Barrier is NOT intended as a substitute for competent adult supervision.

If you would like to purchase the barrier, please visit our website at: www.conferladders.com



Model #6000 Adjustable Heavy-Duty Inpool Ladder

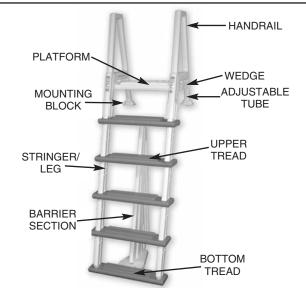
ASSEMBLY INSTRUCTIONS - PLEASE READ BEFORE ATTEMPTING ASSEMBLY

Parts List

- 2 Handrails
- 2 Stringers (Legs)
- 4 Upper treads
- 1 Bottom tread
- 1 Platform with Wedges (See Step 4)

Hardware Pack

- 26- #10 x 1-1/4" screws
- 2 Mounting Blocks
- 2 Adjustable Tubes



Tools Needed for Assembly

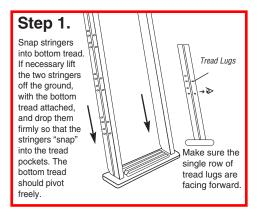
- * Cordless Drill Motor
- * 1/8" Drill Bit
- * Phillips Screwdriver or screwdriver bits
- * Pliers
- * Garden Hose
- * Liquid soap or lubricant

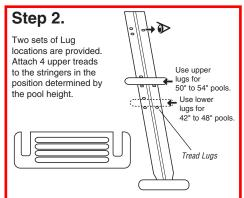
Barrier Parts List (if included)

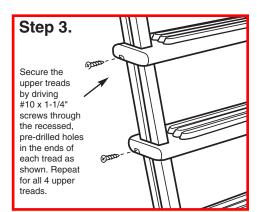
(Included in Hardware Pack)

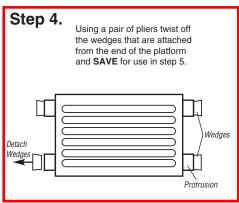
- 4 #10 x 1-1/4" screws
- 1 Strip of 4 Foam Pads
- 1 Large Barrier Section
- 1 Small Barrier Section
- 1 Upper Brace
- I Lower Base

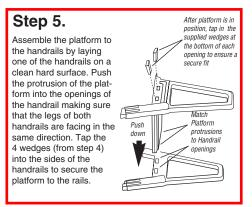
If missing parts call - Toll free U.S. - 866-396-2968 or www.conferladders.com

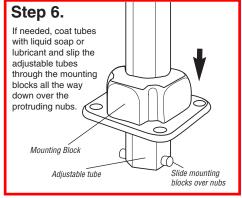


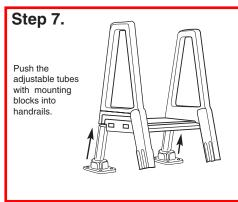


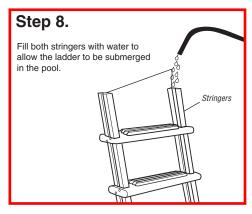


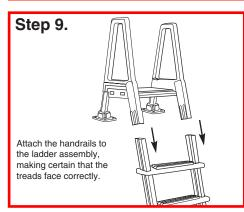




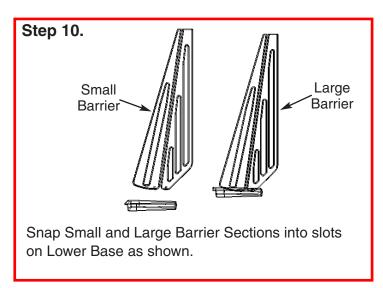


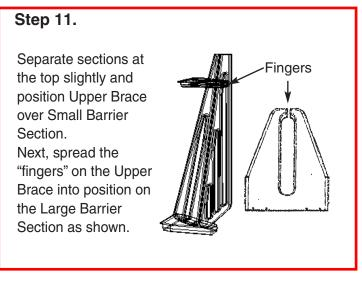


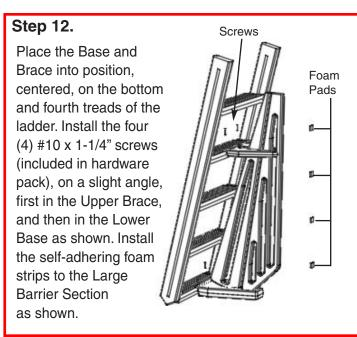


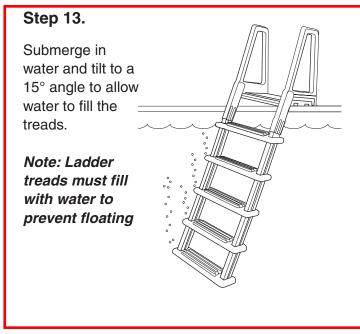


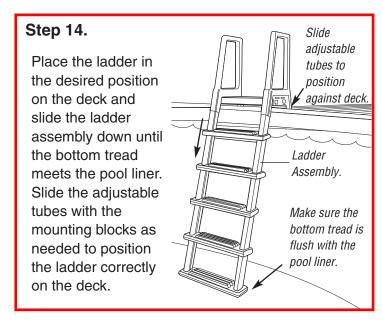
If Ladder did not include Barrier, skip steps 10 through 12. Continue to step 13.

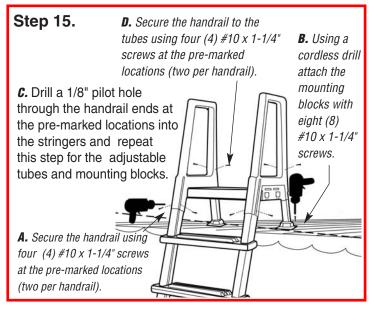












IMPORTANTFOR YOUR SAFETY

- * Check the contents of the carton with the Parts list for this ladder.
- * If any parts are missing call Toll Free U.S. 866-396-2968 or visit our web site at www.conferladders.com
- * **DO NOT** attempt to assemble or install the ladder if there are **ANY** shortages of parts or hardware.
- * For proper assembly and installation follow all instructions in the sequence shown.
- * Before using the product, after assembly and installation, go over the instructions and procedures again to make sure nothing has been overlooked.
- * Be sure and safe. The manufacturer **IS NOT** responsible for improper assembly, installation and use.

SAFETY RULES

- * One person on the ladder at a time
- Ladder MUST be installed per manufacturer's instructions
- * DANGER: No Jumping or Diving from ladder
- * Face ladder when entering and leaving pool
- To prevent entrapment or drowning DO NOT swim through, behind or around ladder
- Ladder to be used as a swimming pool ladder only.
- * Weight limit 350 lbs maximum
- * **Warning:** Exceeding the maximum weight restriction may cause the ladder to fail.
- * Consult your local Building Department before installation of your pool and equipment.
- * **DANGER:** Use a cordless drill for assembly and installation. NEVER use an electric drill in or around the pool.

ADDITIONAL ACCESSORIES MAY BE PURCHASED

6000 Extension Kit (Part # 6000-EXT) - Raises ladder to reach deck heights from 57" to approximately 68". Kit includes two extension boots, one additional ladder tread, hardware and instructions.

SKIM-IT (SKIMS OFF DEBRIS) - Cut cleaning time 75% with skimmer extension that guides debris directly into your skimmer. Fits most in-ground and above-ground pool skimmers. Corrosion-resistant plastic Skim-It installs in seconds without tools. **Order online at** *www.conferladders.com*



CONFER PLASTICS, INC. LIMITED, PRO-RATED WARRANTY

Confer Plastics, Inc. warrants their swimming pool ladders to be free from defects in workmanship for one year from date of purchase. After the first year the cost to replace a part is as follows:

MODEL #6000B

 $2^{\mbox{\tiny nd}} \; Year \;$ - 20%

 $3^{\mbox{\tiny rd}}$ Year $\,$ - 40%

4th Year - 60%

7 1 Cai - 00 /0

5th Year - 80% Plus shipping/handling of current parts list price

DO NOT RETURN DEFECTIVE PART TO DEALER

The defective part should be returned, postpaid, to:
Confer Plastics, Inc.
97 Witmer Road
North Tonawanda, N.Y. 14120-2421

Enclose proof-of-purchase (receipts, etc.) showing date purchased, your name, address, and daytime phone number. You will be notified of cost to replace part.

This warranty gives you specific legal rights, and you may also have other rights which may vary from state to state.

MADE IN THE U.S.A. by:



97 Witmer Road North Tonawanda, New York 14120-2421 Toll Free U.S. 866-396-2968 716-283-1826/ FAX 716-283-3249 www.conferladders.com

4 Printed in U.S.A. CP-6000 10/07